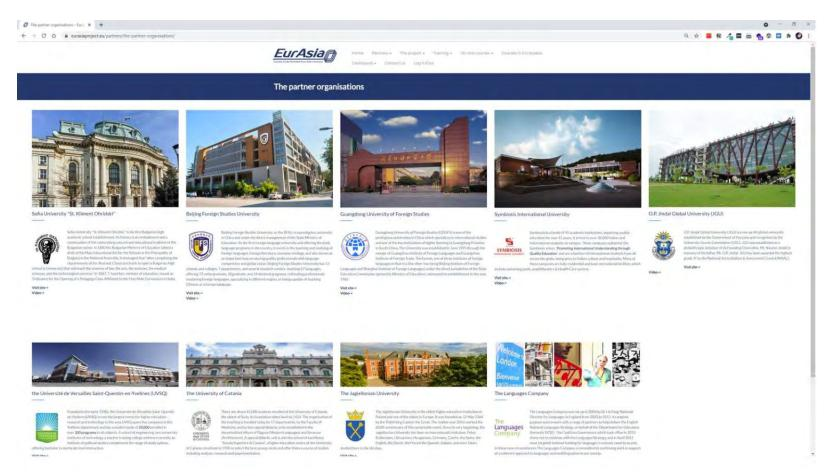


#### The EURASIA Partners



Sofia University "St. Kliment Ohridski", Bulgaria

Beijing Foreign Studies University, China

Guangdong University of Foreign Studies, China

Symbiosis International University, India

O.P. Jindal Global University (JGU), India

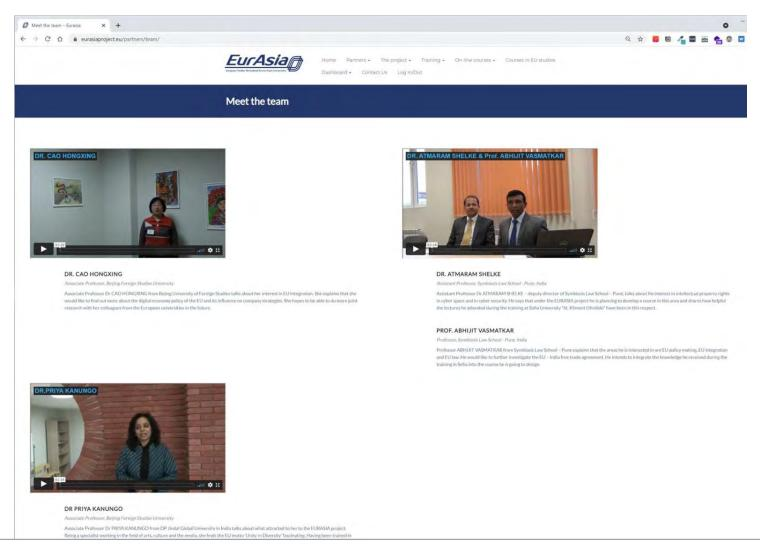
Université de Versailles Saint-Quentin-en-Yvelines (UVSQ), France

University of Catania, Italy

Jagiellonian University, Poland

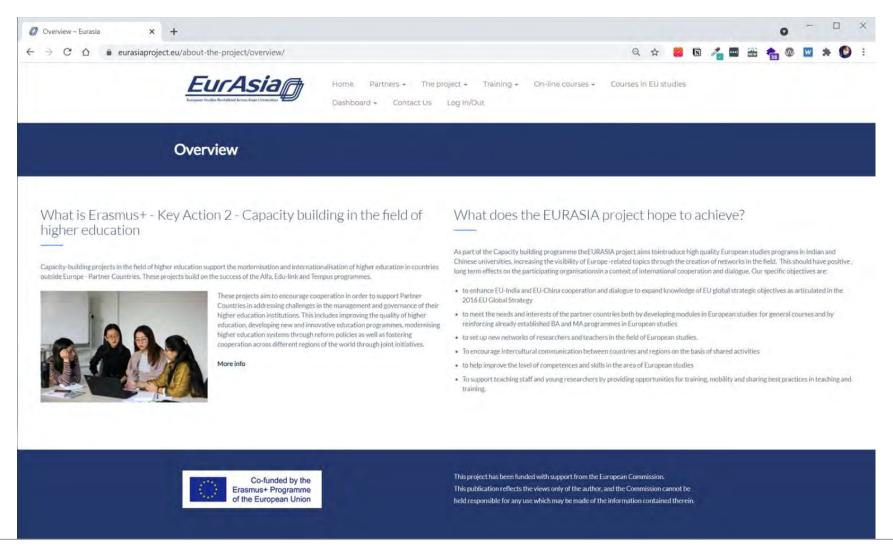
The Languages Company, UK

#### Meet the team



Every two weeks different members of the partner teams are presented with a short interview.

# The project

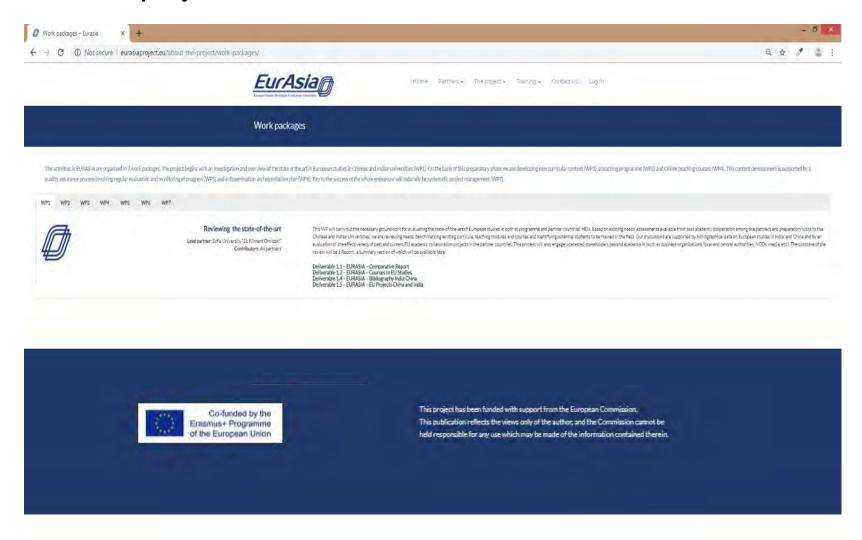


Overview

The overview section provides information on the Erasmus+ program as well as the Eurasia project itself.



### The project



#### Work packages

The activities under EURASIA are organised in 7 work packages.

The project begins with an investigation and overview of the state-of-the-art in European studies in Chinese and Indian universities (WP1).

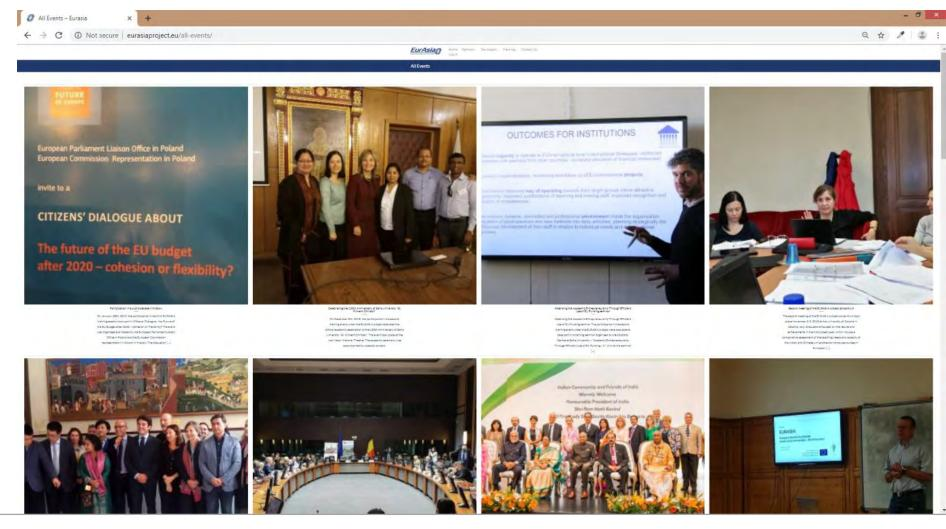
On the basis of this preparatory phase we are developing new curricular content (WP2), a teaching programme (WP3) and Online teaching courses (WP4).

This content development is supported by a quality assurance process involving regular evaluation and monitoring of progress (WP5) and a dissemination and exploitation plan (WP6).

Key to the success of the whole endeavour will naturally be systematic project management (WP7).

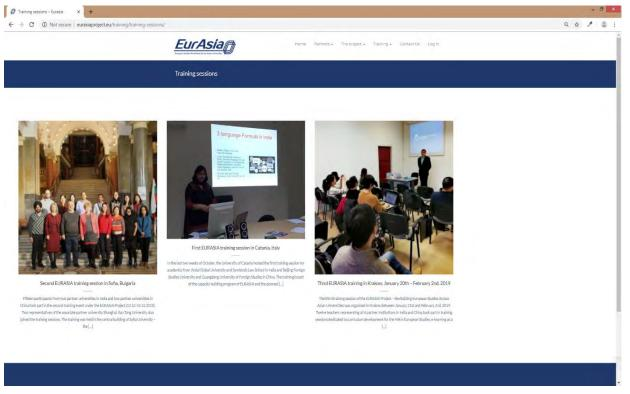
## The project

#### All events

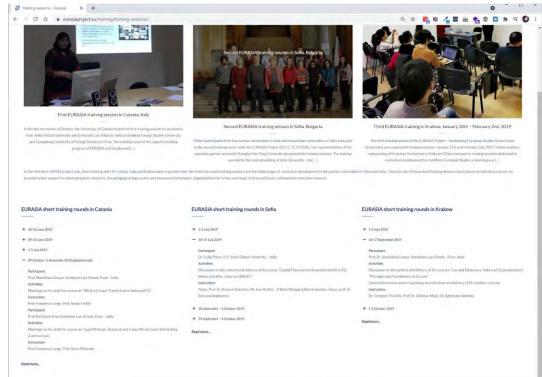


This section contains information about all event related to the project in a reverse order - the latest appear at the top.

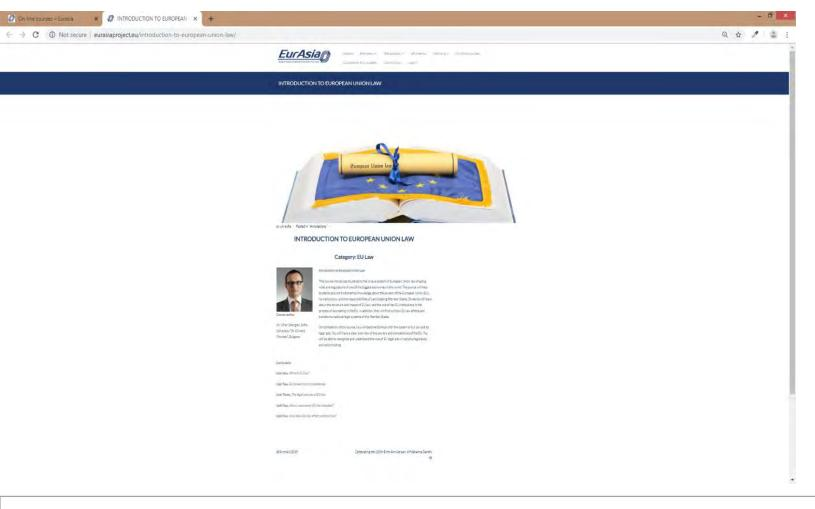
### **Training**



In the training sessions tabs you can find information about the two rounds of trainings in Catania, Sofia and Krakow.

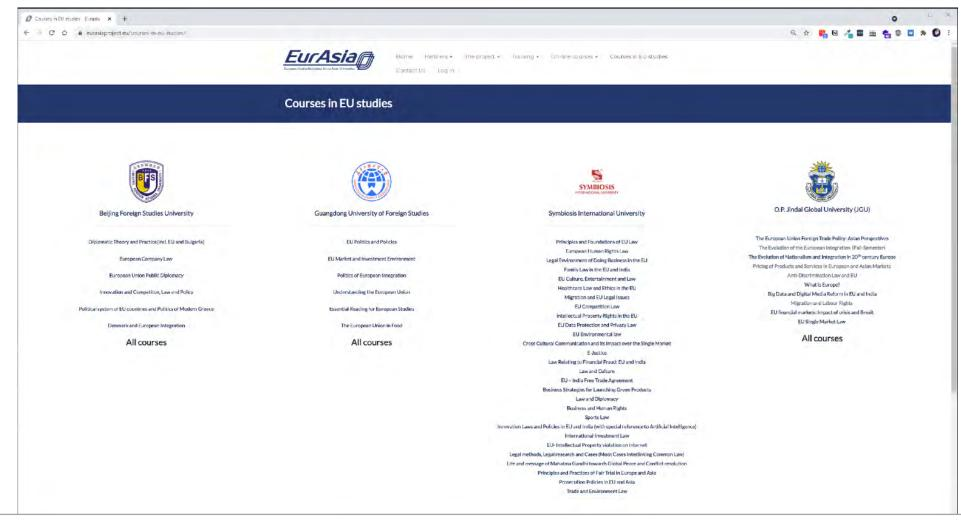


### On-line courses

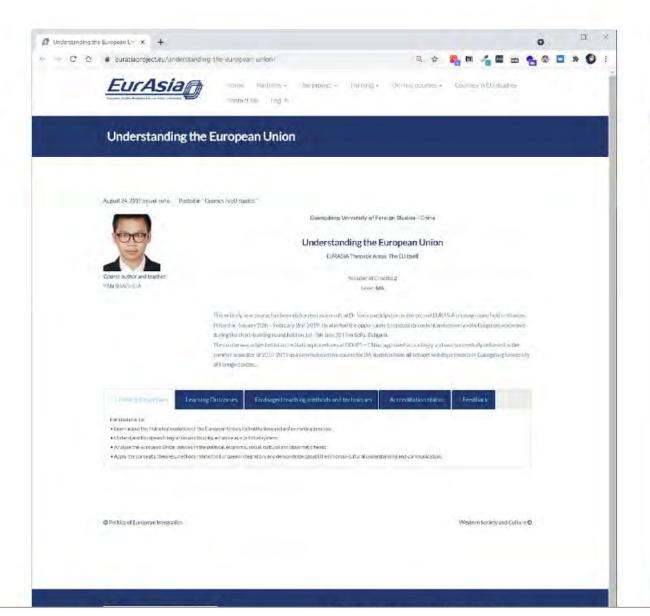


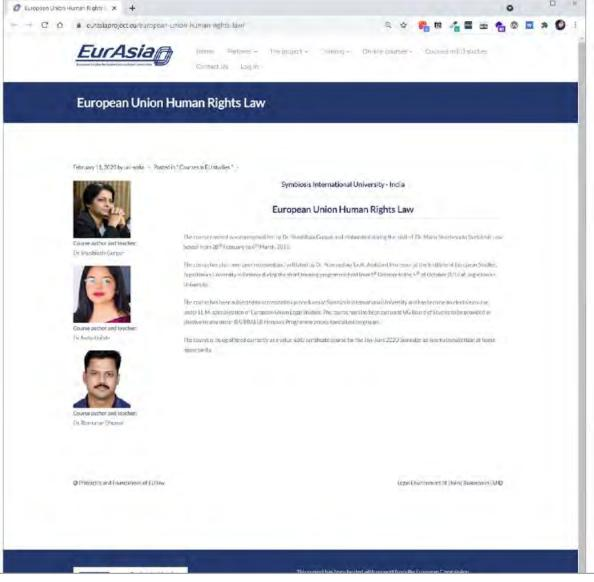
In this section, students can view the online course annotations.

#### Courses in EU studies



This page contains information about the courses developed under EURASIA by the partner country HEIs.








Project ID: 585968-EPP-1-2017-1-BG-EPPKA2-CBHE-JP

This project has been funded with support from the European Commission. This publication reflects the views only of the author, and the Commission cannot be held responsible for any use which may be made of the information contained therein.

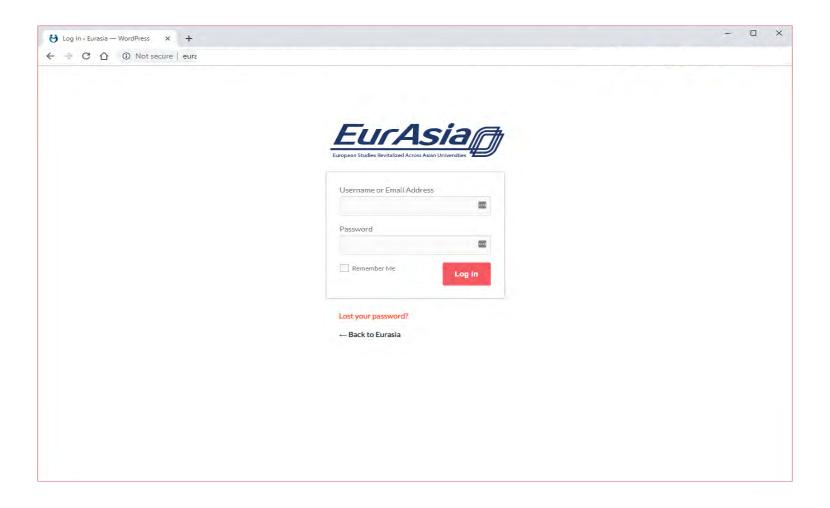
### **Contact Us**







### Log In

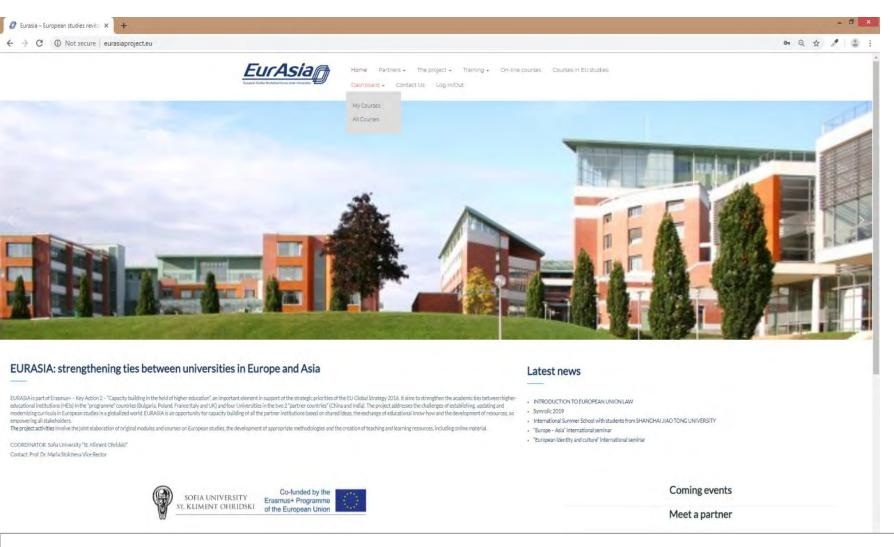


There are three types of users on the platform:

- Student
- Teacher
- Partner

Each user type sees all the functionalities of the website accessible to the average user as well as some additional ones, which are specific to their profile.


### Student



Users registered as students, have a dashboard with two options.

- My Courses
- All Courses

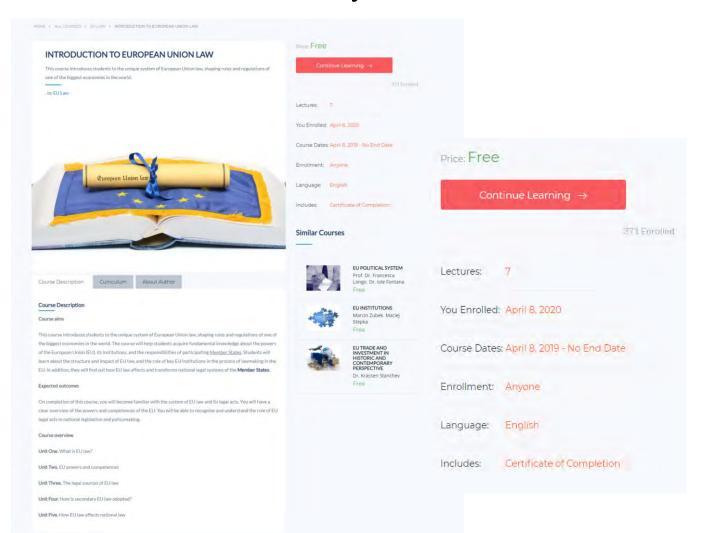




My courses section shows the courses which the student has already started.

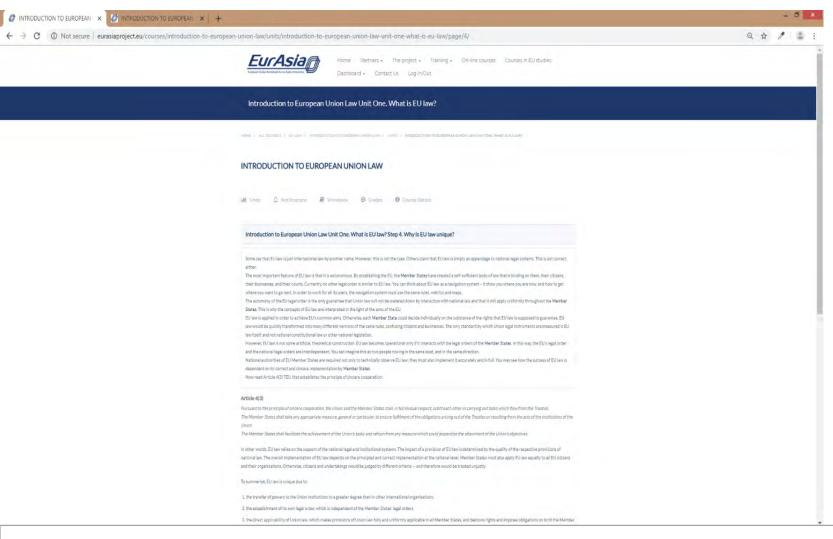
#### Students can:

- Check their status
- Check their workbook
- Withdraw from the course.



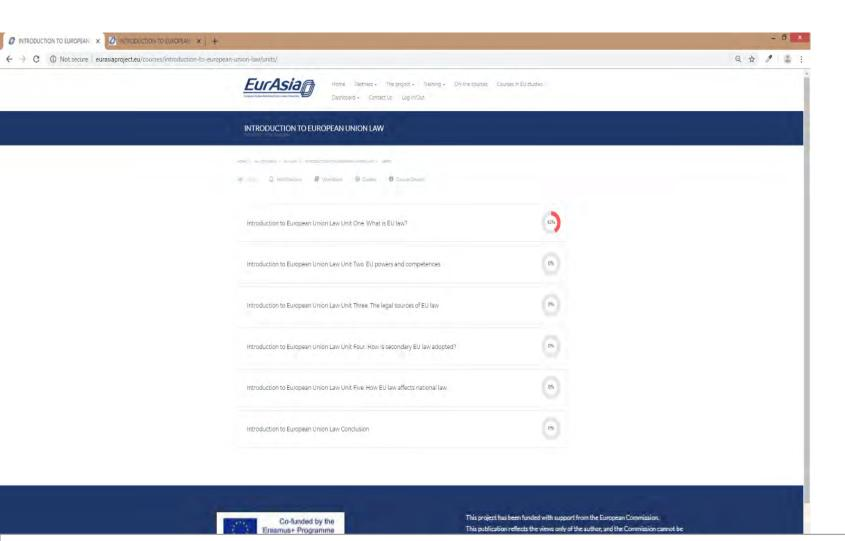
When a student clicks on a course, he/she can see:

- A button to continue learning
- Students enrolled in the course ( number)
- Lectures ( number)
- Enroll Dates
- Course Dates
- Enrollment
- Language
- Includes
- Course Description
- Curriculum
- About Author
- Similar Courses



When a student clicks on Continue learning, he/she continues his/her course and can also see:

- Units
- Notifications
- Workbook
- Grades
- Course details

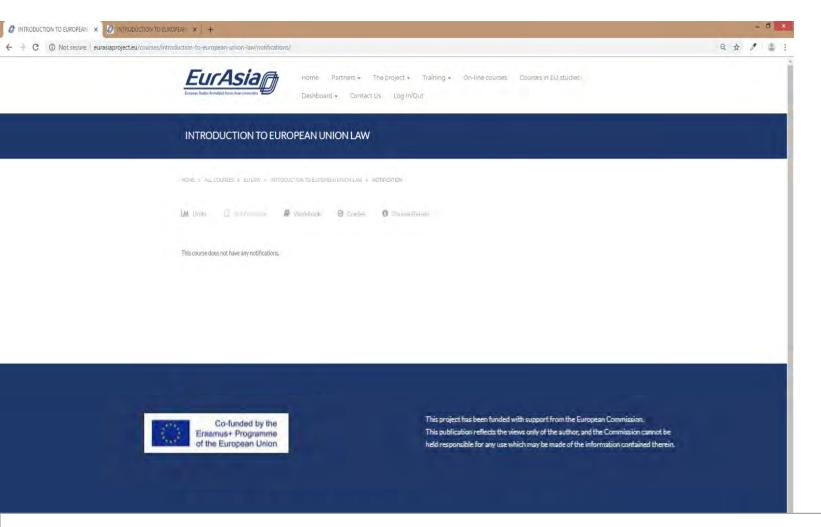


#### **Units**

In this section, students can track their progress for each unit.

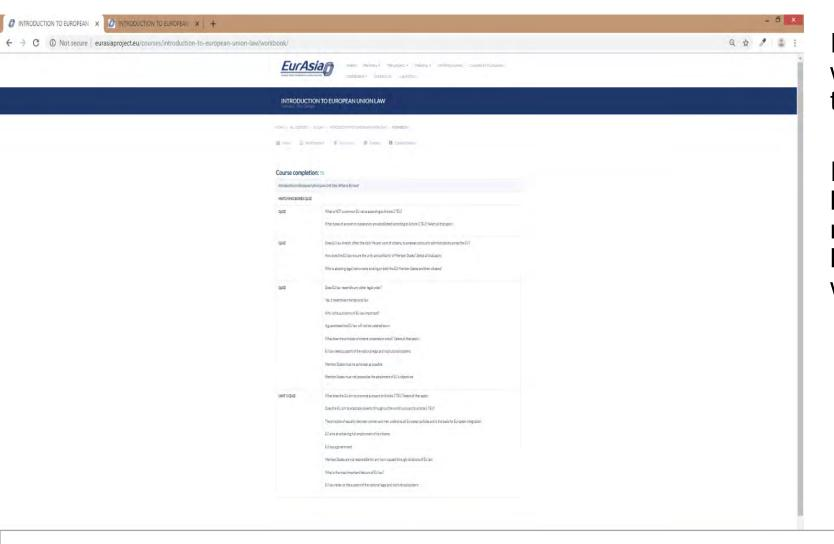


#### **Notifications**



In this section a student can check for notifications.

Only teachers can send notifications to students.

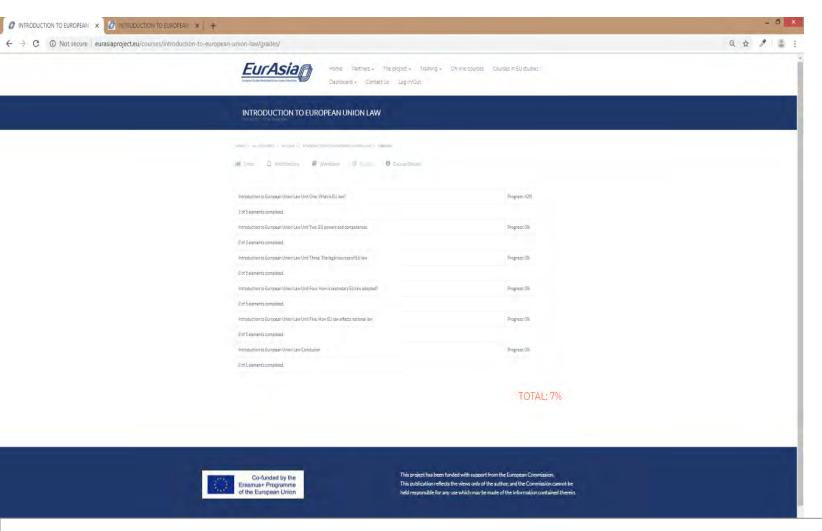


#### Workbook

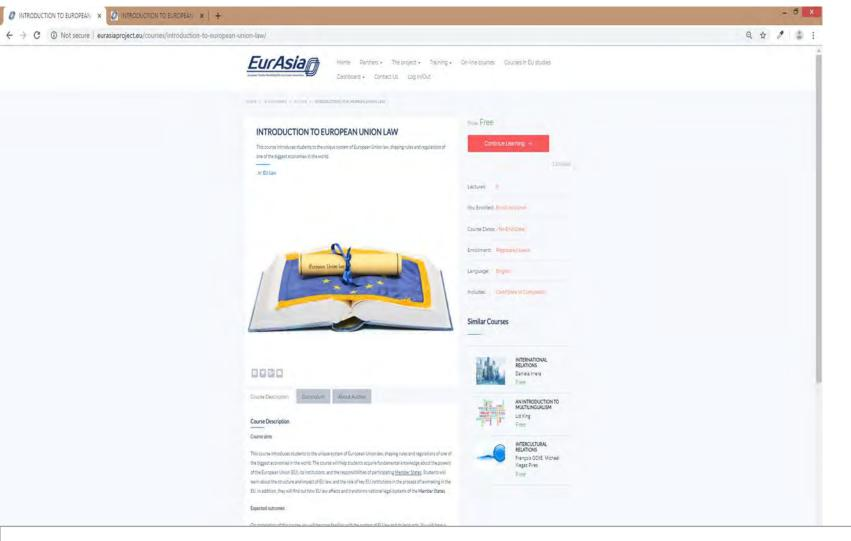
In this section a student sees what answers he/she has given to the quizzes.

If these answers were wrong and he/she did not achieve the minimum percentage to continue, he/she could see where he/she was wrong.





In the Grades section, students can check their progress for each of the units in the course.



#### Course details

In Course details the student can see:

### **Course description**

- Course aims
- Expected outcomes
- Course overview
- About course author

#### **Course Curriculum**

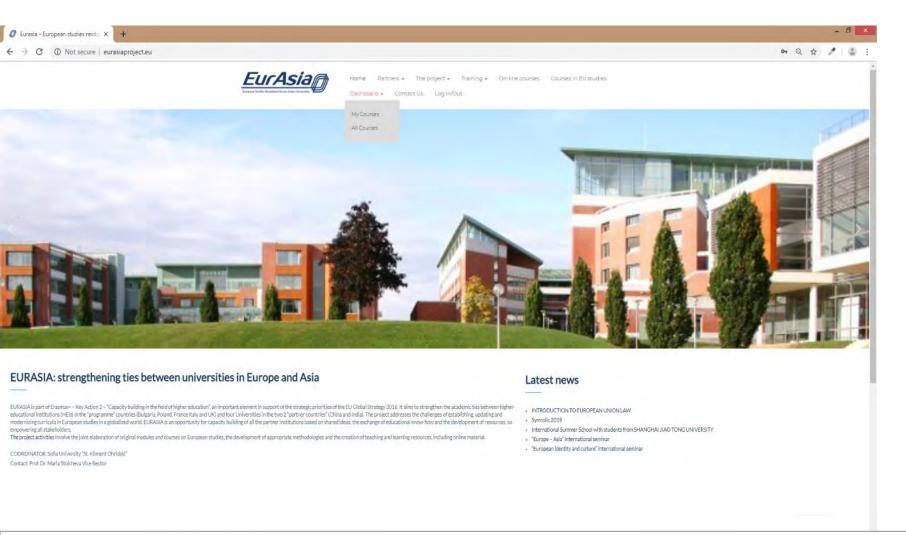
- The curriculum in detail

#### **About Author**

- A brief biography of the course author



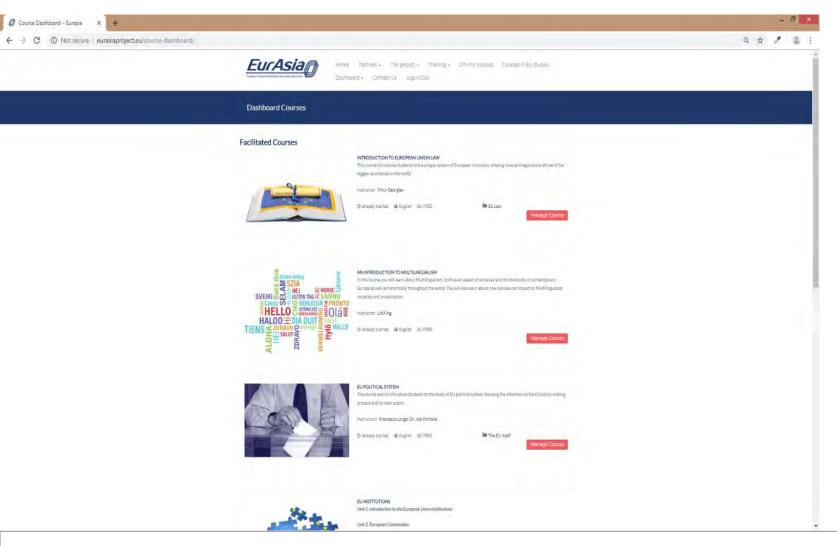
#### **Teacher**



Users registered as teachers, have a dashboard with two options.

- My Courses
- All Courses

# Teacher Dashboard - My Courses



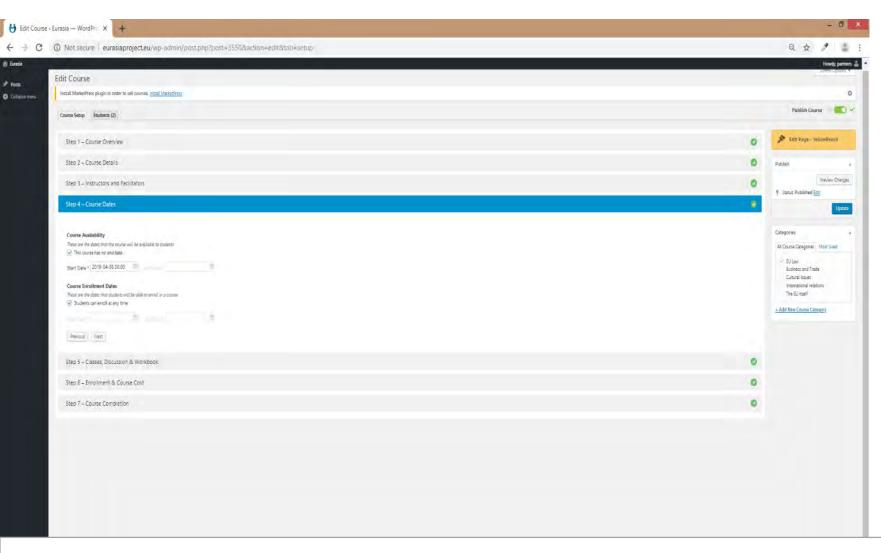
### My Courses

From *My courses*, a teacher can manage his/her courses.

A teacher can make changes to:

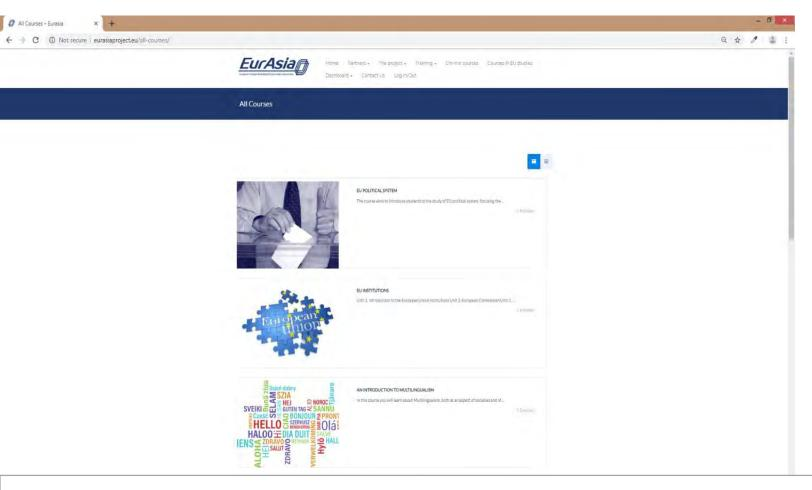
- Course setup
- Course overview
- Course details
- Instructors and Facilitators
- Course dates
- Classes, Discussion & Workbook
- Enrollment & Course Cost
- Course Competition

## **Teacher Dashboard - My Courses - Manage course**



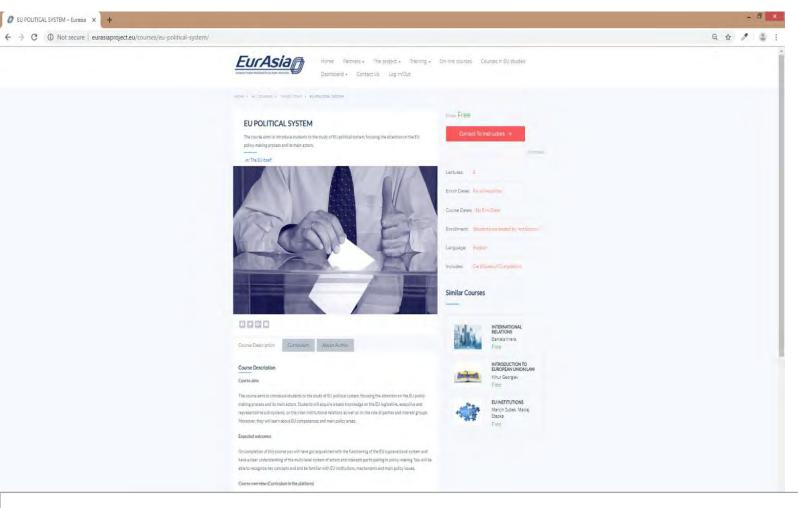
- Course setup
- Course overview
- Course details
- Instructors and Facilitators
- Course dates
- Classes, Discussion & Workbook
- Enrollment & Course Cost
- Course Competition

### **Teacher Dashboard - All Courses**



In this section, a teacher sees his/her courses as well as those of others.

### **Teacher Dashboard - All Courses**

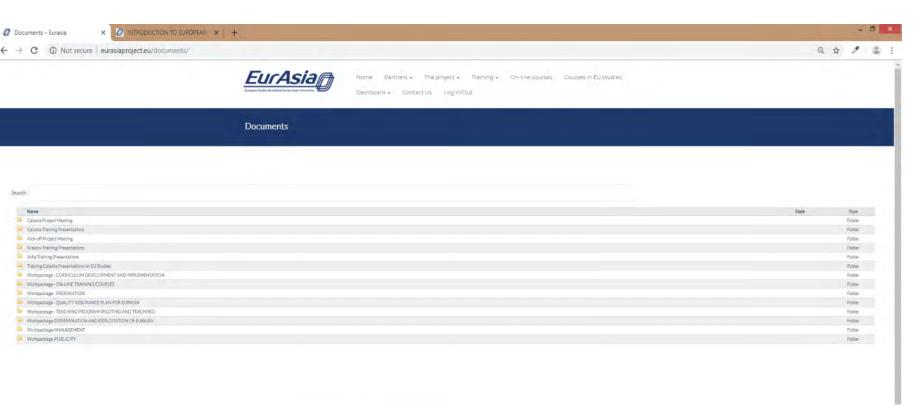


When a teacher clicks on a course, he/she sees:

- How many enrolled
- Lectures
- Enroll Dates
- Course Dates
- Enrollment
- Language
- Includes
- Course Description
- Curriculum
- About Author



### **Partner**

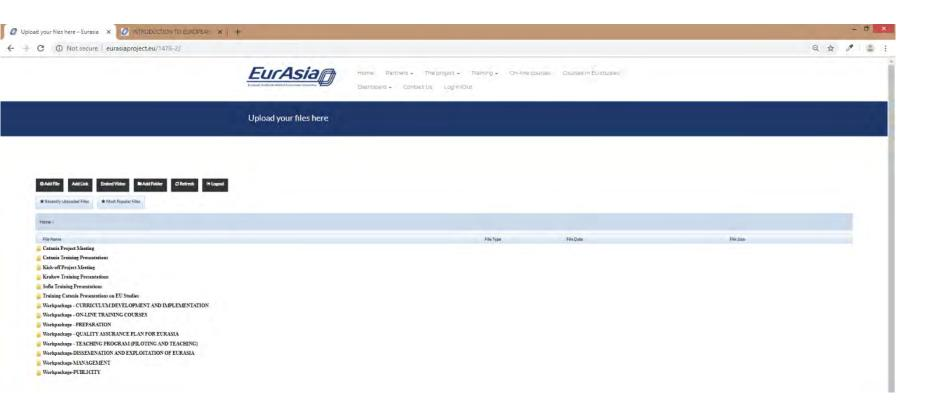


Users registered as partners have specific rights.

When logged in, they see the documents section. It is only available to them. All partners see it, but only some have the right to upload documents.

The document and file upload sections are located in the Dashboard.

## Partner - Upload your files here



Uploading files is a feature available only to partners who have such rights.

The following file types can be uploaded:

- Word documents
- Fxcel tables
- PowerPoint presentation
- Pdf
- Pictures as jpg or png
- Fmbed video

### About the platform



WordPress (WordPress.org) is a content management system (CMS) based on PHP and MySQL that is usually used with the MySQL or MariaDB database servers but can also use the SQLite database engine. Features include a plugin architecture and a template system, referred to inside WordPress as Themes. WordPress is most associated with blogging (its original purpose when first created) but has evolved to support other types of web content including more traditional mailing lists and forums, media galleries, membership sites, learning management systems (LMS) and online stores





**EducationPress** is a theme that is perfectly suitable for colleges, universities, academies, education centers, and everyone that needs a powerful learning management system (LMS).

EducationPress is based on the CoursePress Pro Plugin. You can create text courses, video-driven courses, create quizzes, share audio, allow users to upload and download and participate in discussions. It allows you to easily create a course, invite students, instructors and even promote them based on their performance.

This is a highly visual security plugin with graphs and meters to explain to the beginners metrics like security strength and what needs to be done to make your site stronger.

The main ways this plugin works is by protecting your user accounts, blocking forceful attempts on your login, and enhancing the user registration security. Database and file security is also packaged into the plugin.



YellowPencil is a visual design plugin which allows you to style your website. The plugin allows you to customize any page and theme without coding. Click on an element and start visual editing. Adjust colors, fonts, sizes, positions and a lot more. Take full control over your website's design with more than 60 styles properties.

The plugin generates CSS codes like a professional web developer in the background while you are editing the web page visually.



#### **Smarty Pants Plugins**

Document & File Management, Mobile Digital Filing Cabinet. SP Document manager, robust project manager and file management **plugin for** WordPress.



